

# **BSC Open/Closed Courses**


Step 1 – Getting to TheSIS	2
Step 2 – Choose the menu that applies to you	2
Step 3 – Search for Sections	3
Step 4 – BSC Open/Closed Courses	4

#### Step 1 – Getting to TheSIS

1. Go to <a href="www.bsc.edu">www.bsc.edu</a> then click on the MyBSC tab. From there click on the TheSIS link:



2. Once the TheSIS link is clicked the Log In page appears. Enter your Log In information and click Submit.

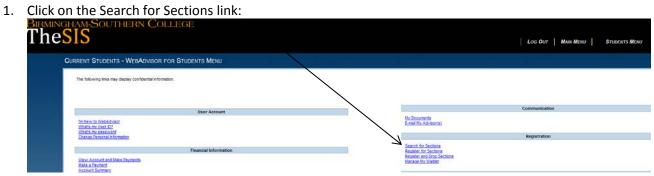


#### Step 2 – Choose the menu that applies to you.

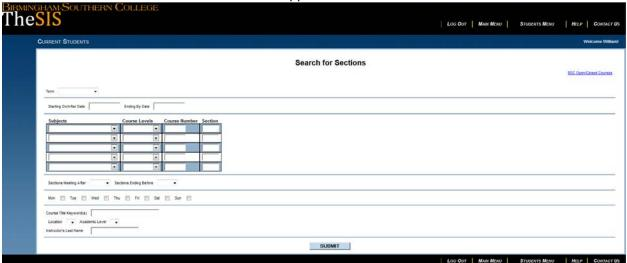
1. Examples (Students, Faculty). The options are on the right side of the screen.



### Step 3 – Search for Sections



2. Once the Search for Sections link is clicked this appears:



(Next Page)

## Step 4 – BSC Open/Closed Courses

1. Click on the BSC Open/Closed Courses link that is on the Search for Sections page.

